


inspired by craftsmanship

Framer Modular


Assembly table for panels



Framer Modular

This Framer Modular is a component-based framing & assembly table for off-site panel construction. This system is a perfect solution for those who like to "do it yourselves". Engineered components are flat-packed and bolt-assembled to minimize transportation and installation costs while delivering a flexible, fully customized wall panel assembly station.

- The Framer Modular is designed to deliver the best framing table solution for shops looking for efficiency, accuracy, and flexibility at an affordable budget.
- This system is customizable and expandable, with kits of components and accessories allowing shops to build the worktable to suit their specific production needs.
- This DIY delivery & assembly system optimizes an upfront investment through flexible options while offering the same robust, engineered panel assembling technology for which Soukup strives without compromise



The Framer Modular is supplied as a kit with optional accessories can be assembled in various configurations to support the production of:

- Panel lengths at 6, 9.4, and 12.8 meters
- Panel widths from 400 to 3000 mm
 Optional extensions, up to 3800 mm at a working height of 700mm.

The Framer Modular System comprises:

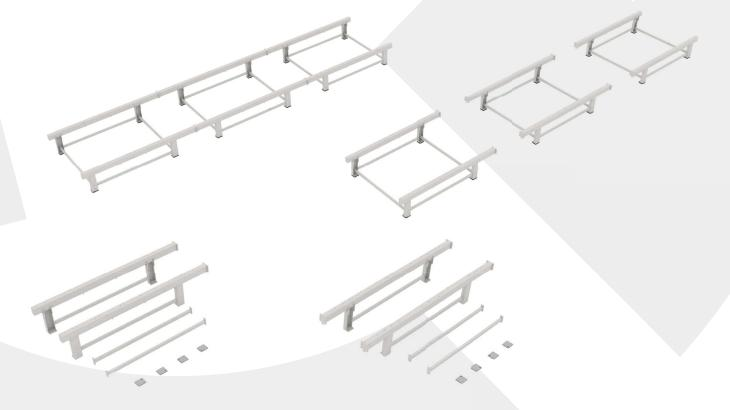
- Expandable Supporting Frame Structure
- Customizable Tabletop Elements
- Framing and Assembly Accessories

Expandable Supporting Frame Structure

• 6-meter Table Configuration: Consists of **2 End Modules**



9.4-meter Table Configuration: Consists of 2 End Modules + 1 Center Module



12.8-meter Table Configuration: Consists of 2 End Modules + 2 Center Modules

Framer Modular

DIY:

Build your own supporting frame structure with KVH structural timber according to our instruction manual.




Customizable Tabletop Elements

Crossbars and Fences

Steel Crossbar 3500 mm:
 Available slots for Pneumatic Clamps
 Required at every 1140mm

 C-Profile with 12 Adjustable Pins: 3000mm length with adjustable stop pins for accurate floor and ceiling element assembly

 Reference Fence with 6 Pins: 3000mm length with stop pins, creating a perpendicular working surface



Pneumatic Clamps

- Movable units, each with its own pneumatic control and mechanical lock for anchoring
- A clamping stroke of 125 mm and a working force of 1200 N (6 bar)
- Connected to an Air Pressure Regulation Unit, each distributor supports up to 3 pneumatic clamp units.
















Framer Modular

Tabletop Panels

- Replaceable waterproof Plywood Panel mounted on a robust steel frame.
 Field Dimensions: 1000x3000 mm
- Heavy Duty Steel Raster Board, enabling flexible clamping unit positions on the board, mounted on a robust steel frame
 Field dimensions: 1000x3000 mm x 8 mm thick plate



Framing and Assembly Accessories

- Crossbar Beam Extension 800 mm
 Removeable Beam Extensions, allowing a total Crossbar length of 3800 mm for panels up to 3800 mm
- Swivel Plate for Pneumatic Clamp
 Rotational clamping support for building sloped and angled panels
- Stop for Raster Board
 Position adjustable pins providing flexible frame stops



















SOUKUP s.r.o.

Komerční 518, 251 01 Prague - Nupaky, Czech Republic Tel.: +420 241 403 110, E-mail: info@soukup.cz www.soukup.cz